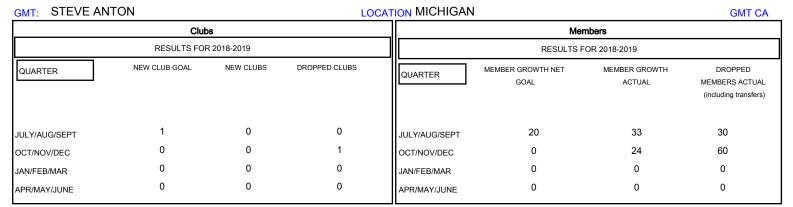
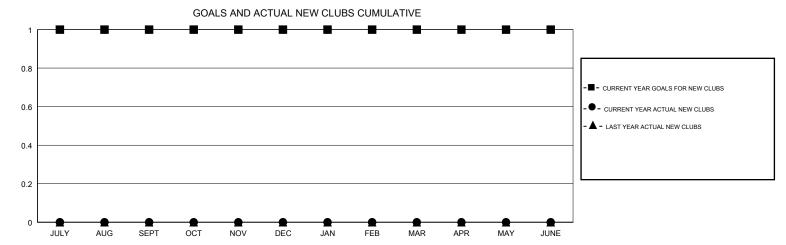
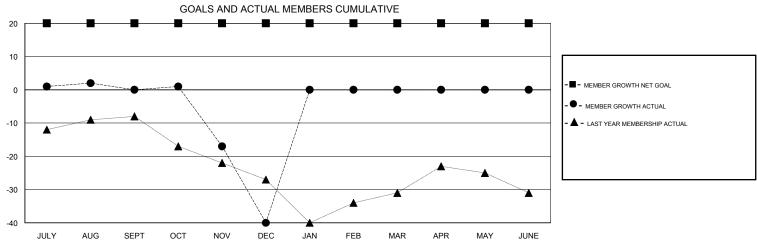


MONTHLY MEMBERSHIP PROGRESS REPORT

Results as of: 12/31/2018 District 10







DROPPED CLUBS: 1 DROPPED MEMBERS		27 CLUBS OF 55 ADDED 1 OR MORE NEW MEMBERS	GENDER DISTRIBUTION MALE 1,054 (73.09%) FEMALE 388 (26.91%) Women Percentage Fiscal Year Goal: 30%	
DECEASED	10	CLICK HERE FOR CUMULATIVE MEMBERSHIP DATA	TOTAL FAMILY UNIT MEMBERS	239
CLUB CANCELLED OTHER	17 63		FAMILY MEMBERS PAYING HALF	121
TOTAL	90		3323	